

# **Omnicharge Solar**

OCS 100-20, OCS 100-30, OCS 100-50, OCS 150-60 and OCS 250-70



### Description

The Omnicharge Solar 100-20, 100-30, 100-50, 150-60 and 250-70

are very high efficient solar charge controllers with Maximum Power Point Tracking (MPPT).

The Omnicharge Solar (OCS) MPPT solar charge controllers, are advanced and modern battery chargers for off-grid photovoltaic (PV) energy systems.

The OCS family offers solutions for PV array maximum power levels from 260Wp up to 3.6kWp and battery system voltages of 12V up to 48V.

Smart and rapid Maximum Power Point
Tracking ensures the most efficient
utilization of solar power to charge
your batteries. An OCS controller can
recognize multiple power points during
partial shading or other mixed PV panel
conditions. Under these circumstances the
OCS controller will continuously make sure
that maximum PV power is transferred to
your batteries.

Very low self consumption and high resolution power control circuits ensure excellent performance at sunrise and low light levels.

The OCS controllers are highly efficient, reaching peak efficiency levels of respectively 98% and 99% for the conversionand MPPT sections. This way PV power will be transferred to your batteries with minimum losses. But this also means that no cooling fans are needed and that the OCS controllers are running at respectable internal temperatures, resulting in a long lifetime.

Many protections are built-in, like for reverse battery- and PV connection, output short circuit, input power overload and high temperatures.

There are selectable charge programs available for Lithium, AGM, GEL and Flooded batteries. Additionally, a user defined charge program can also be selected and edited to fit your desired battery type.

Each OCS controller can be configured and readout using our Dashboard Mobile app for iOS and Android devices. This includes the display of 300 days of extensive history data.

All OCS controllers are very easy to install and come with clear instructions. A battery temperature sensor is included as standard for the OCS150-60 and 250-70 models.

### **Features**

- Ultra fast Maximum Power Point Tracking (MPPT) ensures most efficient utilization of solar power to charge your batteries
- Smart selectable charge programs for AGM, Gel, Flooded, Lithium and User defined battery types
- Monitoring and configuration via Dashboard Mobile app (iOS and Android)
- Highly efficient fanless design

- Automatic battery voltage detection
- Battery temperature sensor input
- Historical data storage up to 300 days
- Fully protected against: battery reverse polarity, PV reverse polarity, short circuits, battery open circuit and charge controller overtemperature
- Detachable information display (OCS150-60 and 250-70 only)

### **Applications**

- Stationary off-grid solar systems
- Recreational vehicles
- Marine applications
- Industrial systems



## **Technical specifications**

Parameter		OCS 100-20 art # 5024200	OCS 100-30 art # 5024300	OCS 100-50 art # 5024500	OCS 150-60 art # 5024630	OCS 250-70 art # 5024770
System voltage		12V / 24V 12V / 24V / 36V / 48V				/26///49//
System voltage  Maximum charge current <sup>1)</sup>		20A	30A	50A	60A	70A
Self consumption		20A	0.12W	30A		4W
Battery voltage range		9.0 – 32.0Vdc 9.0 – 64.0Vdc				
Max. PV open circuit voltage					150Vdc	250Vdc
Max. PV short circuit current		20A	30A	50A	50A	40A
MPPT voltage range		204	Vbatt + 2 up to	30A	Vbatt + 2 up to	Vbatt + 2 up to
Mil I I Voltage lange			75Vdc		120Vdc	180Vdc
Max. PV input power	12V	260W	400W	660W	800W	920W
i ioni i iiipot poiitii	24V	520W	800W	1320W	1600W	1840W
	36V	n/a	n/a	n/a	2400W	2760W
	48V	n/a	n/a	n/a	3200W	3680W
Charge characteristic		IUoUo, intelligent 3-stage, temp. compensated				
Supported battery types <sup>2)</sup>		Flooded / GEL / AGM / LiFePO4 / Custom (user defined)				
Temperature compensation		-3mV / °C / Cell (lead based batteries only)				
Maximum conversion efficiency		98%				
Maximum MPPT efficiency		99%				
LED indicators		Charge mode, Battery state and Battery type				
Display		No			Yes (detachable for remote use)	
Battery temperature sensor		Optional <sup>3)</sup>			Included	
Alarm relay		No Yes (10A @ 230Vac or 30Vdc)				30Vac or 30Vdc)
Configuration		By Dashboard Mobile app for iOS and Android				
Cooling		Natural convection (no fan)				
Protections		Battery and PV reverse polarity, output short circuit and overtemperature				
Operating temperature		-35°C +60°C (humidity max. 90% non condensing)				
Storage temperature		-40°C +80°C (humidity max. 90% non condensing)				
Connections (PV + Battery)		Screw terminals (10mm² / 8 AWG)			Screw terminals (35mm² / 2 AWG)	
Dimensions (L x H x D)		150x106x62mm 150x106x68mm 183x127x70mm 266x194x119mm				1x119mm
Weight		0.70kg	0.88kg	1.39kg	3.	.6kg
Protection class		IP32 (mounted in upright position)				
Standards		CE marked meeting EMC directive 2014/30/EU, Safety EN62109-1,				
		Functionality EN62509-1 and RoHS 2011/65/EU				

 ${\it Note: the given specifications are subject to change without notice.}$ 

OCS Temperature Sensor Kit 3m



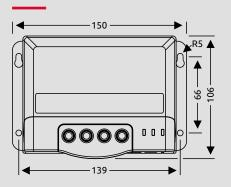
OCS Temperature Sensor Kit 3m, art # 5055319
Battery temperature sensor kit for the OCS controllers, with 3m cable length (provided as standard with the OCS 150 and 250 models).

 $<sup>^{1)}</sup>$  Maximum charge current tolerance is +/-5%. Automatic output current derating at Tambient > 45°C.

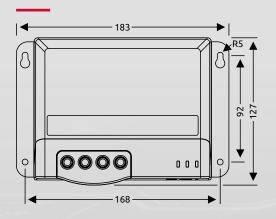
<sup>&</sup>lt;sup>2)</sup> Selectable by program switch or through Dashboard Mobile app. Custom battery type charge voltages can also be modified by the Dashboard Mobile app.
<sup>3)</sup> An external battery temperature sensor is required when charge voltage compensation against varying temperature is desired.

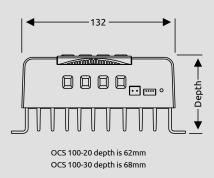
Accessories

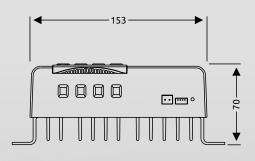
### **Dimensions OCS 100-20 and 100-30**



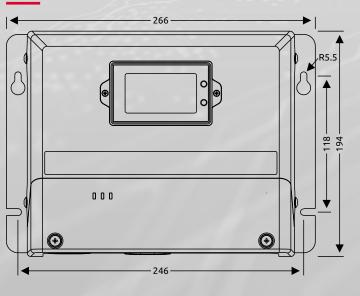
### **Dimensions OCS 100-50**

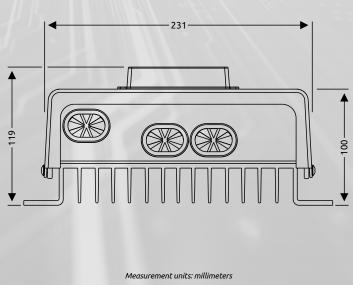






#### Dimensions OCS 150-60 and 250-70





### Basic application diagram

